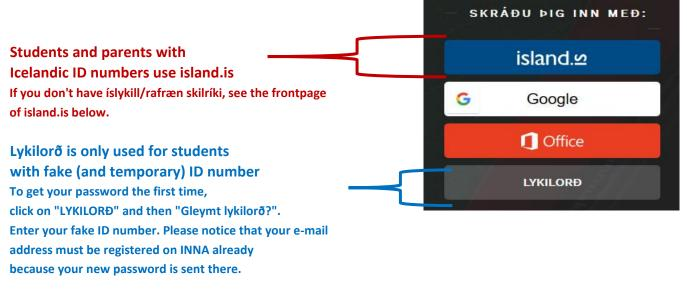
How MH students get into INNA (the school's computer system)

Enter www.mh.is and click on Inna under Nemendur (Inna entrance for students). Located to the right. You can also enter www.inna.is directly:

On the INNA frontpage, you find few log in options on the right (INNSKRÁNING):

From July 1st 2019, passwords are no longer valid, please use Íslykill (Icekey) or rafræn skilríki (electronic ID) on the phone to log in.



Frontpage of island.is looks like: You can request for islykill/rafræn skilriki below the "staðfesta" buttons:

island.

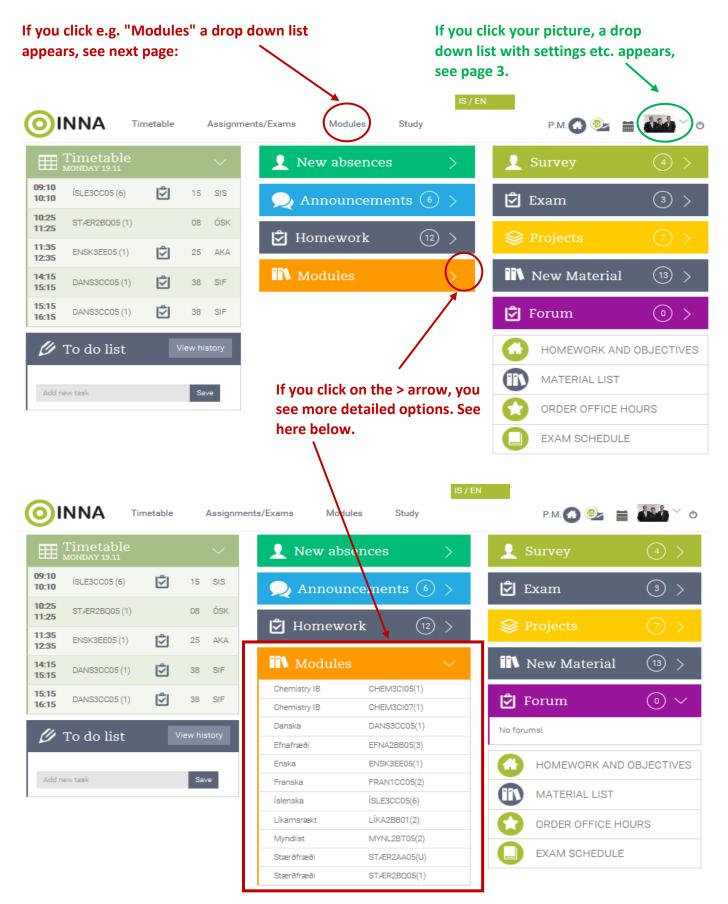


Íslykill	Rafræn skilríki
Kennitala:	Skilríki í síma:
Sláðu inn kennitölu	7 stafa símanúmer, síminn ólæstur
Íslykill:	Innskrá
Cló Au inn Ísludil	Skilríki á korti:
Staðfesta	Staðfesta
Mig vantar íslykil	Mig vantar rafræn skilríki
aðfesta = confirmn	Staðfesta = confirm
lig vantar íslykil = I request for íslykill	Mig vantar rafræn skilríki =

I request for rafræn skilríki

Your INNA frontpage:

On INNA you have an overview of each semester, your timetable, all courses, homeworks, grades, etc. You have access to your student record, attendance, all courses from previous semesters etc.



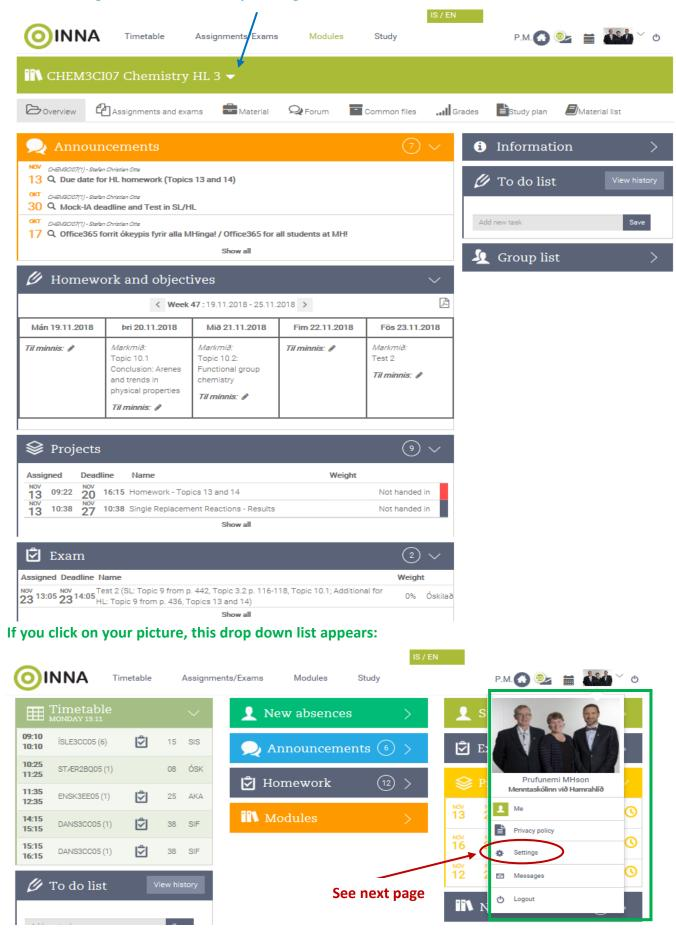
And here below you see how a drop down list opens:

						IS /	EN		
O I	NNA	Timetable	Assignm	ents/Exams	Modules	Study		Р.М. 🕜 💁	🗎 🏰 👋 o
Ħ	Timetable MONDAY 19.11	2	\sim	1	CHEM3CI05 CHEM3CI07	>	👤 s	urvey	4 >
09:10 10:10	ÍSLE3CC05 (6)	Ś	15 SIS	R	DANS3CC05 EFNA2BB05	\bigcirc >	ē e	xam	3 >
10:25 11:25	STÆR2BQ05 (1	1)	08 ÓSK	١	ENSK3EE05 FRAN1CC05	(12) >	⊗ P	rojects	(7) >
11:35 12:35	ENSK3EE05 (1)		25 AKA		ÍSLE3CC05				
14:15 15:15	DANS3CC05 (1)	38 SIF	IIV	LÍKA2BB01 MYNL2BT05	>	IN 1	Jew Materia	l (13) >
15:15 16:15	DANS3CC05 (1) 🗘	38 SIF		STÆR2AA05 STÆR2BQ05		🖄 F	orum	• ~
Ø	To do list	N	/iew history				No forun	ns!	
							\mathbf{C}	HOMEWORK A	ND OBJECTIVES
Add n	Add new task Save		Save						
							\mathbf{O}	ORDER OFFICE	HOURS
								EXAM SCHEDU	LE
					1				

If you click on CHEM3CI07 a new page for the course opens, see next page.

CHEM3CI07 page:

You can change between courses by clicking on the arrow.



This appears when you click "Settings" in the drop down list when you click your picture. In settings you can change password, e-mail, your phone number and more. Payment setting can be changed, you can choose whether you like to pay the optional payments and you can select who pays the invoices.

	Timetable	Assignments/Exams	Modules	Study	IS / EN	Р.М. 🕜 🧕	1 🗎	0 [∨] 0
💋 Settings								
🔑 Change pa	assword							
Sign-in with Google and Office 365								>
👤 Edit perso	nal inform	ation						>
📰 Edit paym	ent setting	ζS						\sim
Fees for next term								
School fees:								
Innritunargjald í dagskóla	a, pr. önn							6000 kr.
Efnis-, pappírs- og tölvug	ijald							5000 kr.
Optional payments: Her	e you can select th	e optional payments that you d	on't want to pay					
● Yes O No Nemendaf	élag MH							4000 kr.
● Yes O No Foreldrafé	lag MH							500 kr.
Total:								15500 kr.
How do you want to	pay?							
O In my only bank (if stu	ident is younger th	an 18 years, then the bill will be	sent to the oldest	person on the s	same family number a	according to the nati	onal regis	try)
O In the online bank of a	a relative:	<u> </u>						
Get bill sent to home a	address (according	to the national registry)						
Save								
🔼 Change pl	hoto							>

/